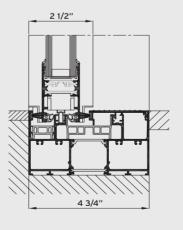


## **SLIMPATIO 68**

Open elegance





SlimPatio 68 is a highly insulated sliding system with ultra-slim profiles and a concealed frame that combines comfort with elegance. Thanks to the clever design, this sliding door allows maximum natural light and provides optimal panoramic views. The integrated innovative technologies guarantee ultimate performance concerning wind-, water tightness, and thermal insulation, meeting the highest standards. SlimPatio 68 offers the design freedom required to create contemporary living spaces, combining ultimate brightness with maximum comfort.





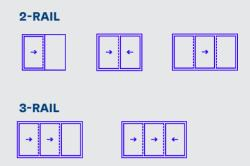
EUROPEAN ALUMINIUM


## **FLEXIBILITY ABOVE ALL**


This sliding door offers a wide range of opening possibilities, from elements which slide over 2- and 3-rail solutions allowing you to open up to 6 leaves over a very slim central closing option of only 2 15/16 inches wide, to a single- and double-rail pocket solution that allows you to slide the elements into the wall.

## **AMPLE DIVERSITY**


The Reynaers SlimPatio 68 offers a multitude of opening types with cutting edge thermal performance. It is available as a double- or triple-rail system with the following configurations. We recommend that you discuss the options with your retailer, who should be able to offer advice on which choices fit your particular opening.








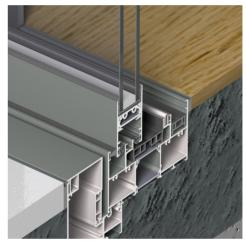
Outside View



Inside View



Concealed Frame Outside View



Bottom Profile Outside View

TECHNICAL CHARACTERISTICS					
Variants		2-RAIL	3-RAIL		
Visible width / height	Built-in frame	2 11/16″			
	Vent	1 5/16"			
	Meeting section	1 5/16"			
Overall system depth	Frame	4 3/4"			
	Vent	2 1/2"			
Maximal frame height		120″			
Maximal vent weight		550 lbs			
Rebate height		11/16"			
Glass thickness		from 1" up to 1 7/16"			
Glazing method		with EPDM in accordance with the envelope principle			
Thermal insulation		1 1/4" and 1 7/16" fiberglass reinforced polyamide strips			

	ENERGY						
(Btu/hr-ft <sup>2,e</sup> F) per NFRC 102		Glazing	Double	Triple			
	(Btu/hr·ft².ºF)	Uw	0.28	0.23			
	per NFRC 102	SHGC	0.09	0.13			
	COMFORT						
	Acoustic performance <sup>(3)</sup> ASTM E90-09/1332	STC	40				
		OITC	33				
	Air tightness, max. test pressure <sup>(4)</sup> (cfm/ft <sup>2</sup> )		0.08				
	Water tightness <sup>(5)</sup> (psf)		9				
	AAMA Rating AAMA/WDMA/CSA 101/I.S.2/A440, NAFS		CW PG60				

This table shows classes and values of performances, which can be achieved for specific configurations and opening types.

(1) All results based on gateway sizes; vary depending on glass/profile combinations | Above Uw & SHGC values do not necessarily work in combination.

(2) Uw is the measure of heat transfer through the fenestration product with glass. The lower the Uw, the better the thermal insulation of the element.

(3) The sound reduction index measures the capacity of the sound reduction performance of the frame and glass.
(4) The air tightness test measures the volume of air that would pass through a closed window at a certain air pressure.

(5) The water tightness testing involves applying a specified air pressure differential while simultaneously spraying water on to the exterior face of the assembly at the rate of 5 gal/hr/ft<sup>2</sup>.

REYNAERS INC • United States www.reynaers.us • info@reynaers.us 07/2023 - 00.SP68.00



## **TOGETHER FOR BETTER**













